

The optimal management of electrical power systems is based in particular on the reliability, availability and communication skills of protection, measurement and automation devices.

The NPF910 offers a modular feeder protection and control solution for non-directional overcurrent and earth-fault protection with automatic reclosing. Optional cards (I/O, communication...) are available for more comprehensive monitoring and control applications.

The NPF910 communicates using various protocols including IEC 61850 substation communication standard.

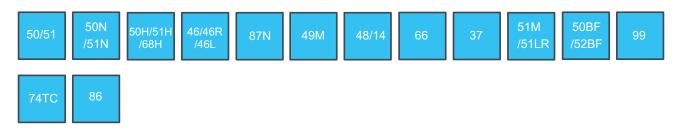


- $\boldsymbol{\cdot}$  Soft-start protection starting from 6Hz
- Star-delta started motor supervision
- 2-speed motor protection



RE and Data Centre recommended.

# **ANSI CODES**









# **CHARACTERISTICS**

## **Protection functions**

- Three-phase overcurrent, 4 stages INST, DT or IDMT
  [50/51]
- Earth-fault (sensitive), 4 stages INST, DT or IDMT [50N/51N]
- Harmonic overcurrent / inrush blocking, 4 stages INST, DT or IDMT [50H/51H/68H]
- Current unbalance, 4 stages INST, DT or IDMT [46/46R/46L]
- Cable end differential [87N]
- Motor thermal overload [49M]
- Motor start-up / locked rotor supervision with speed switch [48/14]
- Restart inhibit / frequent starts [66]
- Undercurrent/loss of load [37]
- Mechanical jam [51M/51LR]
- Breaker failure protection [50BF/52BF]
- Programmable functions [99]
- Arc protection (option) [50Arc/50NArc]

### Measuring and monitoring

- Phase and residual currents (IL1, IL2, IL3, I01, I02)
- Current THD and harmonics (up to 31st)
- Circuit breaker wear (CBW)
- Disturbance recorder: from 400 Hz to 3.2 kHz (8 to 64 samples per cycle)
- Current transformer supervision (CTS)
- Trip circuit supervision [74TC]

#### Control

- Controllable objects: 5
- Lock out relay [86]
- 8 setting groups

### Hardware

- Current inputs: 5
- Digital inputs: 2 or 3 (standard)
- Output relays: 5+1 (standard)

### Options (4 slots)

- Digital inputs optional: +8 per card
- Digital outputs optional: +5 per card (2 cards max.)
- Arc protection (12 sensors +2xHSO +BI)
- RTD inputs: +8 per card
- mA analog measures (1 input + 4 outputs)
- Communication medias (specified below)

### Event recording

- Non-volatile disturbance records: 100
- Non-volatile event records: 10,000

### **Communication medias**

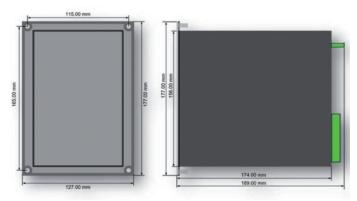
- RJ45 Ethernet 100Mb (rear port) + RS485
- Double LC fibre Ethernet 100Mb HSR/PRP (rear port)
- Double Ethernet RJ45 100Mb HSR/PRP (rear port)
- RS232 + serial fibre PP/PG/GP/GG (option)
- Double RJ45 Ethernet 100Mb (rear port)
- Double ST fibre Ethernet 100Mb (rear port)

#### Communication protocols standard

- IEC 61850 (including HSR & PRP)
- IEC 60870-5-103/101/104
- Modbus RTU, Modbus TCP/IP
- DNP 3.0, DNP 3.0 over TCP/IP
- SPA

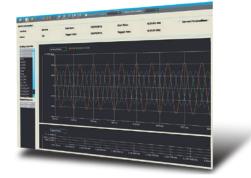
#### Case (dimensions without protection gasket)

- H, W, D without terminal 177x127x174 mm
- H, W, D with terminal 177x127x189 mm (casing height 4U, width ¼ rack, depth 210 mm)
- H, W of front plate 177x127 mm
- H, W of cut out 160x106 mm
- Removable protection gasket width 3 mm



### SMART9 - integrated software

Our user friendly SMART9 (Setting, Measurement, Analysis, Recording, Time-saving) configuration software helps the user get the best from NP900 series relays (connection from RJ45 Ethernet 100Mb front and rear port).







INDUSTRIELLE DE CONTRÔLE ET D'ÉQUIPEMENT - 11 rue Marcel Sembat F-94146 Alfortville cedex (9+33 (0)1 41 79 76 00 @ www.icelec.com @ contact@icelec.com - in - · ISO 19443 : 2018 · ISO 9001 : 2015 · ISO 14001 : 2015 certified ·

